Cool Season Vegetables





University of Arkansas System



Cool Season Vegetables

August - March







FYI

Adjust Planting Dates For climate zone within Arkansas See FSA 6001

To produce cabbage, broccoli, or cauliflower plants for Fall or Spring Crop, so seed about four weeks earlier that the dates suggest for plant setting.


The Asparagus Family Liliaceae



Culture


- Plant crowns
- Wait one year
- Harvest one week year 2
- Full harvest year 3
- Mow ferns late fall
- Do not Mulch

Preparing to Plant Crowns



Dig trench about 8-12 inches deep

Crown With Storage Roots




Cover crown with 2 inches of soil





Spears Ready to Harvest



Polygonaceae The Buckwheat Family Rhubarb a Perennial Crop



Culture

- Plant roots and grow them like asparagus
- Fertilize spring and late summer
- Do not mulch
- Do not eat leaves



Rhubarb a Perennial Crop



Rhubarb Grown for Tart Petioles



Color on Petioles Needs Cooler Nights




Alliaceae

The Onion and Garlic Family

Members of Onion Family

100-120 Days To Maturity

- Onions
- Garlic
- Leeks
- Chives
- Shallots





Onions, Shallots, Garlic and Chives

- Onions plant from Feb April
- Garlic plant in fall Oct. /Nov.
- Plant transplants or sets
- Bulb in response to day length-short day for AR
- Don't cover bulb as it forms
- Harvest when about ¼ foliage flops over







Necks start to soften and fall over



Asteraceae

Lettuce The Sunflower Family

- Lettuce is the most common member grown.
- Crisp head
- Butter head
- Romaine
- Loose Leaf
- 50-55 DTM




Culture


- Plants seeds shallow
- Thin
- Keep leaves dry




Lettuce

- Plant late August April
- Choose leaf lettuces
- Biennial so will bolt







The Cabbage Family Brassicaceae



60-75 Day to Maturity

Cabbage, Broccoli, Cauliflower(transplants)

Cabbage

- •Cool Season tolerates temp down to 24 degrees
- •Biennial will bolt in the spring when it gets hot
- •Fertilizer at planting and again when about ½ grown

= 30 days











Cauliflower – The Modified Floret



Broccoli









Brussels Sprouts – The Axillary Buds



Bacon, the Secret to Great Brussels Sprouts!



Turnips

- •Plant Aug 1st Sept. 15th
- •Plant a mix for greens and roots
- Seven Top very cold hardy greens
- Monitor for aphids and Cercospera leaf spot – treat as needed
- •50-60 Days to Maturity

Root & Greens - Purple Top White Globe, White Lady Hybrid, Just Right



Greens – Seven Top, All Top, Shogoin



Collards

50-60 Days to Maturity



Mustard





Chenopodiaceae

The Spinach Family

- Lambs quarter
- Spinach 40-50 DTM
- Swiss Chard 60-70 DTM
- Beets 60-70 DTM



Spinach

- Plant in October, plant in succession.
- Good drainage important, does best if kept well watered
- Fertilize
- Row covers will keep producing even in the coldest part of the winter.
- Bolting





Solanaceae / Nightshade Family

Potatoes



Potatoes





- America Native
- Cool season plant mid Feb. to early March
- Seed pieces not seed
- Stem not root
- Fertilize pre-plant and side dress
- Keep covered
- Have fun plant in a bale of straw or stack of tires
- Harvest when vines die
- 90-100 Days to Maturity



Seed Potatoes



Planting Seed Potatoes







Apiaceae The Carrot Celery Family



Members of the Carrot Family

- Dill
- Celery
- Fennel
- Carrot
- Parsnip
- Parsley



Culture

- Direct seed
- Thin
- Harvest before soils gets to warm
- 65-75 Days to Maturity



Young Seedlings



Sources of Information - Gardening

- Experienced Gardeners
- University of Arkansas Cooperative Extension Service soil testing, insect and disease id. and control recommendations, info. on growing each vegetable crop

