

Community & Economic Development Strengthening Arkansas Communities

Importance of Exemptions for Arkansas Farmers

Agricultural Council of Arkansas Meeting December 15, 2017

Wayne Miller Tyler Knapp

Agriculture's Contribution to Arkansas' Economy - 2015

Includes crop, livestock, forestry and fisheries production and processing and their multiplier effects

*Over 264,000 jobs or 1 out of 6 jobs in Arkansas

*\$12.8 billion in labor income

Of which \$9.6 billion is wages and salaries

*\$21.4 billion in value add (GDP) or \$1 out of \$6

Source: Arkansas Agriculture Profile 2017, in press.

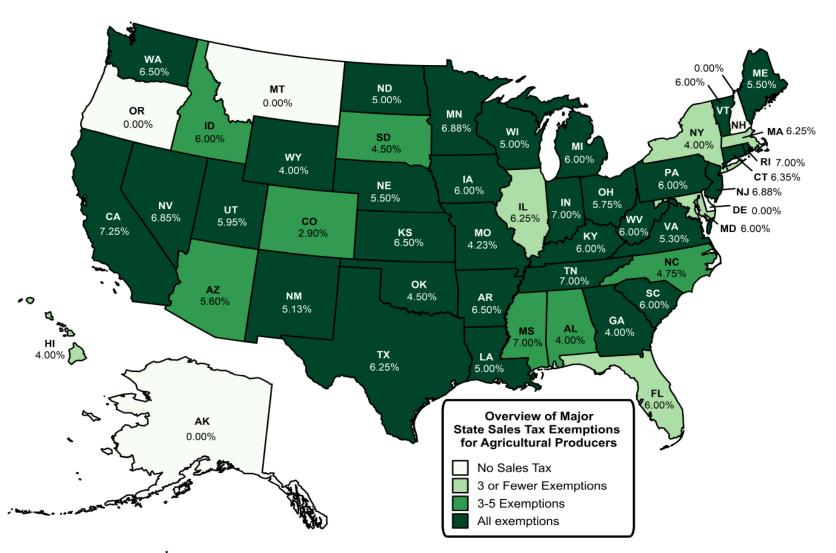


Agriculture Exemption Categories

Machinery **Fuel / Utilities Chemicals (fertilizer and pesticides)** Seed **Animals Feed**

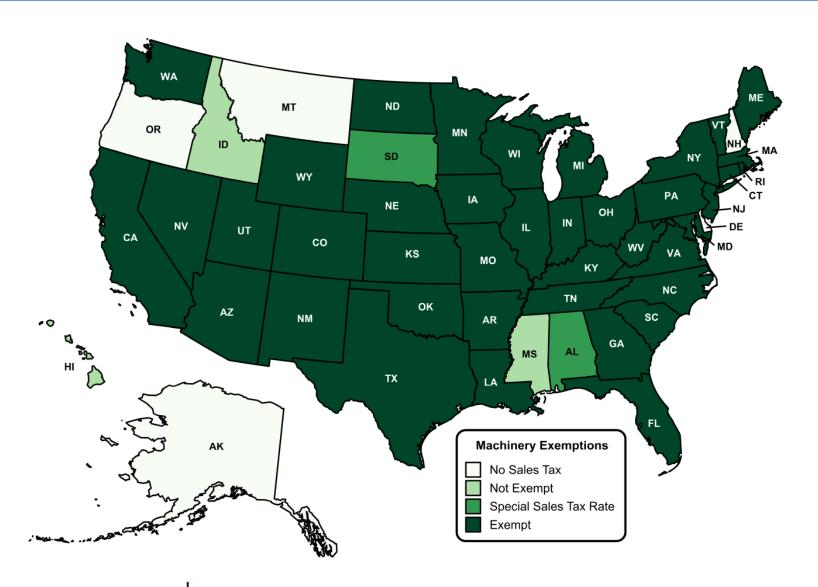


Agriculture Sales Tax Exemptions



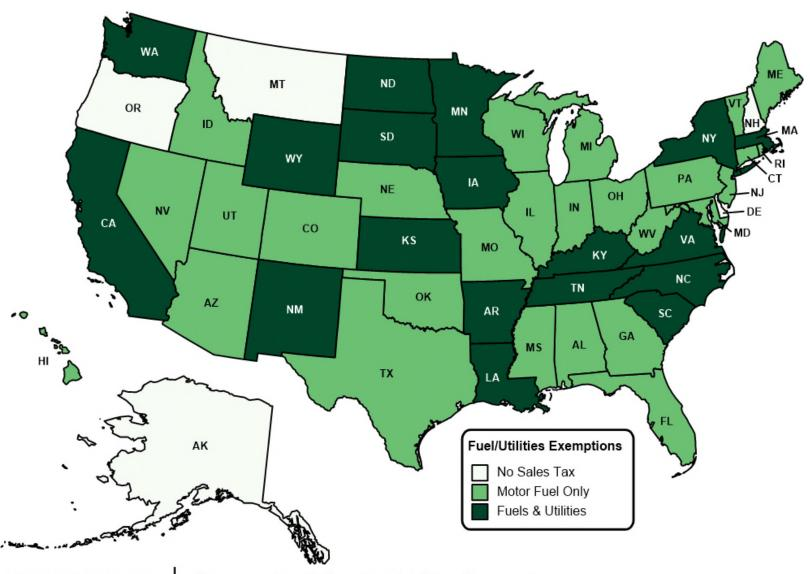


Agriculture Machinery Sales Tax Exemption



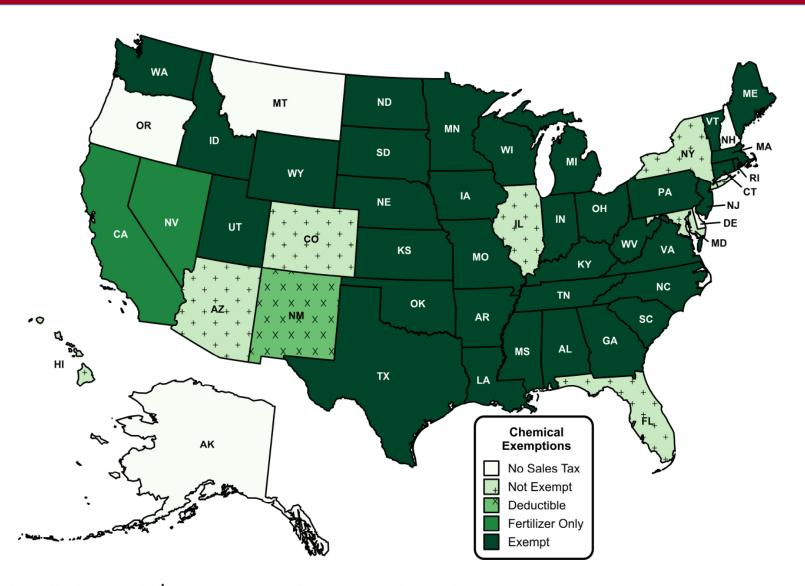


Agriculture Fuel / Utilities Sales Tax Exemptions



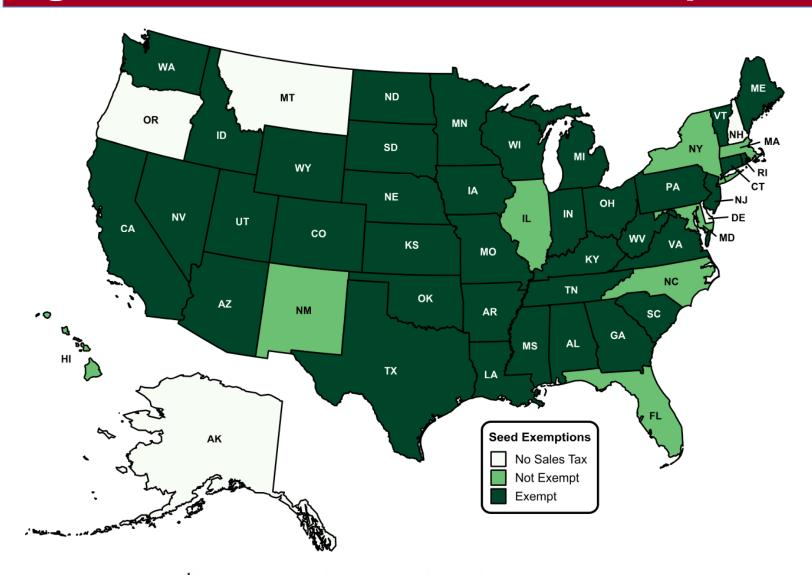


Agriculture Chemical Sales Tax Exemptions



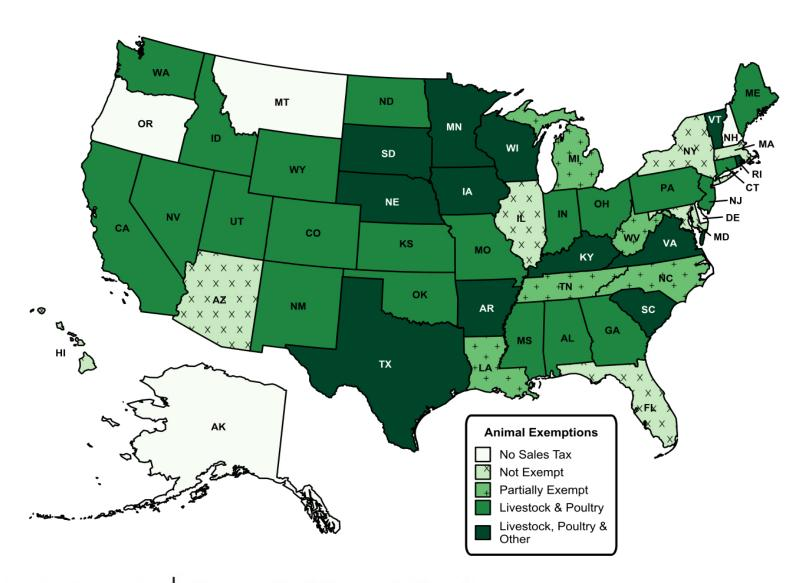


Agriculture Seed Sales Tax Exemption



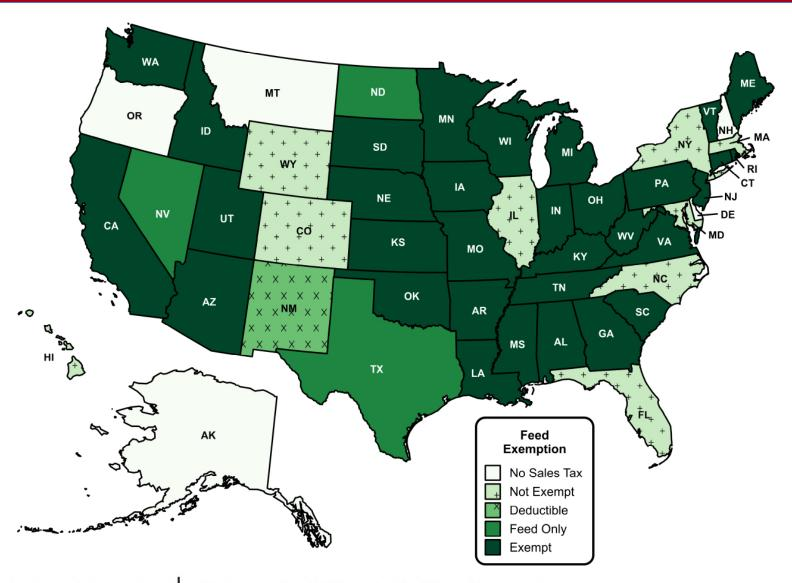


Agriculture Animal Sales Tax Exemptions



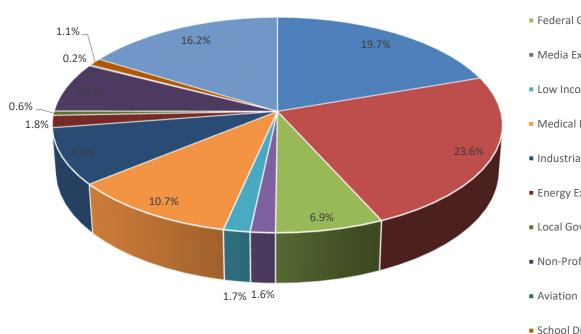


Agriculture Feed Sales Tax Exemptions





Sales Tax Exemptions FY 2011



- Agricultural Exemptions Total
- Motor Fuel Exemptions less Dyed Diesel
- Federal Government Exemptions
- Media Exemptions
- Low Income HH Exemptions
- Medical Exemptions
- Industrial Machinery/Equipment Less Timber
- Energy Exemptions
- Local Government Exemptions
- Non-Profit, Religious & Charitable Orgs
- Aviation & Areospace
- School Districts Eductional Institutions
- Other Exemptions

Source: Arkansas Department of Finance & Administration



Strengthening Arkansas Communities

Estimated Value of Agriculture Exemptions

Value of State Exemptions

Value of Local Government Exemptions



Estimated Value of State and Local Sales Tax Exemptions for Agriculture

Jurisdiction	2001* (Million \$)	2011* (Million \$)	2017** (Million \$)
State	\$ 199.3	\$ 283.4	\$ 339.0
County			\$ 83.4
City			\$ 52.2

^{** 2017} values are computed by adjusting 2011 values for inflation and the new sales tax rate. Estimates for 2017 are underestimated because they do not include the utility exemption for agriculture structures and aquaculture & horticulture equipment. The county and city estimates are based on average county and city sales tax



^{*} Computed from information provided by the Arkansas Department of Finance & Administration.

Tax Incidence

- Most farmers are price takers
- Cannot shift sales tax increase to others
- Shift some of tax burden from consumers to agriculture producers
- Farmers absorb tax increases and produce where
 Marginal Cost = Marginal Revenue
- Short term profits decrease
- Long term land values decline



How To Reach Us

Community and Economic Development 2301 South University Avenue Little Rock, AR 72204-4940

501-671-2072/Fax 501-671-2046

arcommunities@uaex.edu

http://www.arcommunities.org



http://www.facebook.com/UACommunityDevelopment

...or any County Extension Office

